



Thomasnet.com®

STATE OF NORTH AMERICA MANUFACTURING

2021 Annual Report

First Edition

Media Contact:

Rita Lieberman, Director, Marketing & Communications Email: rlieberman@thomasnet.com

Produced By:

Cathy Ma, VP of Platform Growth & Engagement Mariah Hauck, Content Marketing Specialist David Matava, Associate Creative Director

Copyright © 2021 Thomas Publishing Company. All rights reserved.





Thomas' State of North American Manufacturing 2021 Annual Report unveils groundbreaking qualitative and quantitative production and sourcing trends from two key sources: the Thomas Industrial Survey Panel and anonymized and aggregated data from Thomasnet.com®'s 1.6 million monthly industrial buyers.

Our research shows:

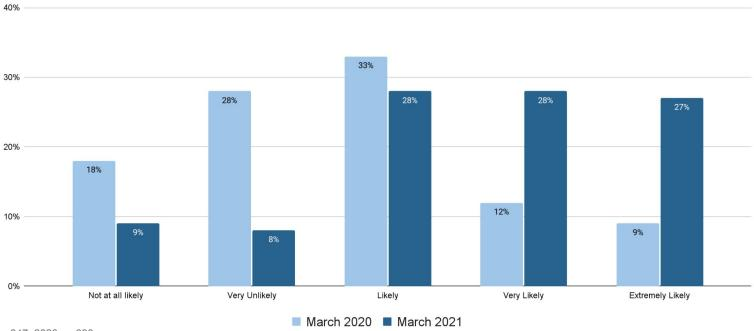
- 1. **Significant Increase in Reshoring Interest:** 83% of manufacturers indicate they are 'likely' to 'extremely likely' to reshore (up from 54% in March 2020).
- Economic Impact of Reshoring: If four in five U.S. manufacturers bring on one new domestic single-contract supplier, it will inject \$443 billion into the U.S. economy.
- Industrial Buyers' Priorities and Preferences: 40% of respondents reported price as the most significant barrier to reshoring. Total Cost of Ownership is the most significant motivator for reshoring.
- 4. **Sharp Rise in North American Supply Chain Demand for Selected Sectors:**Sourcing data shows an increase in demand for steel, chemicals, paper, and other raw materials. There is a parallel increase in traditional manufacturing activities, such as casting and stamping services, and modern manufacturing activities, as seen in the automotive sector with additive manufacturing up 4,255%.







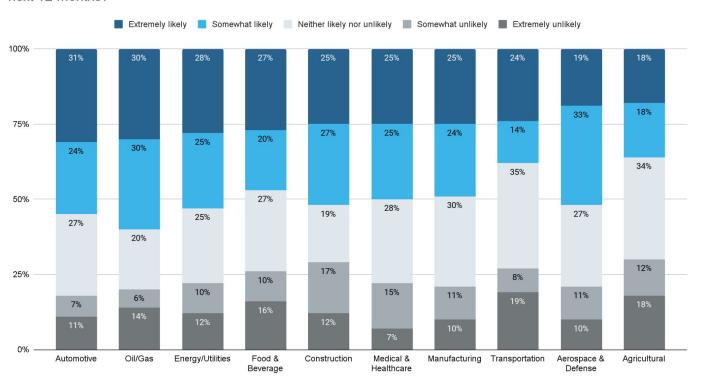
How likely are you to add North American suppliers to your supply chain to replace an overseas supplier in the next 12 months?



Automotive and Oil & Gas Companies Are Most Motivated to Add North American Suppliers to Their Supply Chains



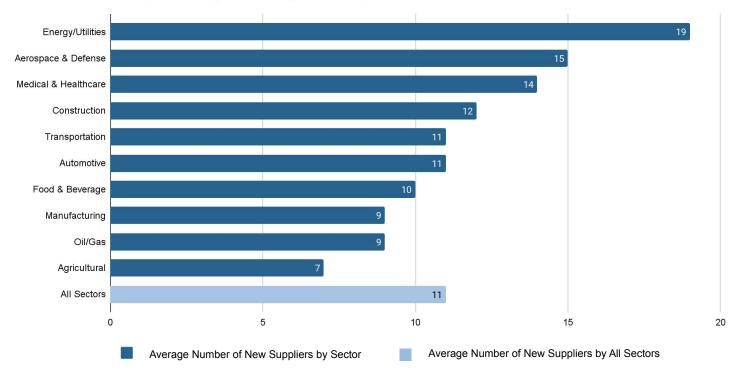
How likely are you to add North American suppliers to your supply chain to replace an overseas supplier in the next 12 months?



Industrial Companies Added an Average of 11 New Suppliers to Their Supply Chains in 2020



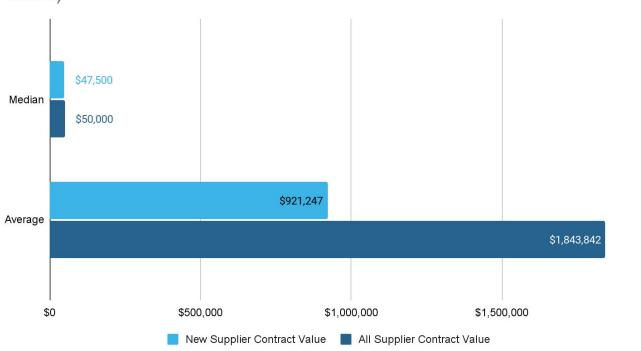
How many new suppliers did you add to your supply chain in 2020?



Average Industrial Contract Size Was \$1.8 Million in 2020, Average New Supplier Contract Size Over \$900,000

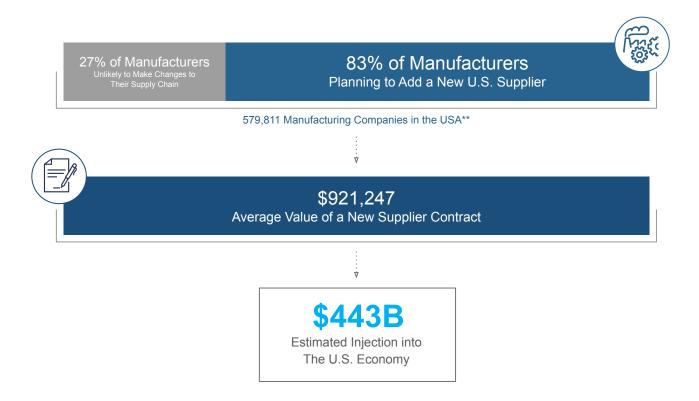


What was the average contract value for suppliers onboarded in 2020? (US dollars)



\$443 Billion* in Economic Value Possible If 83% of U.S. Manufacturers Contract 1 Domestic Supplier in Next Year





2020 Industrial Contract Size by Sector



The average value of Requests for Information (RFIs) submitted in 2020 (U.S. Dollars):

Sector	Average	Median	Standard Deviation
Agricultural	\$7,464,116	\$50,000	\$31,347,759
Oil/Gas	\$6,686,391	\$50,000	\$27,748,969
Transportation	\$5,954,852	\$50,000	\$26,989,198
Construction	\$5,876,576	\$50,000	\$25,376,065
Food & Beverage	\$4,152,904	\$17,500	\$23,705,706
Automotive	\$3,271,074	\$50,000	\$15,442,891
Manufacturing	\$1,868,837	\$50,000	\$13,931,957
Energy/Utilities	\$447,988	\$50,000	\$1,651,181
Aerospace & Defense	\$341,335	\$20,500	\$962,002
Medical & Healthcare	\$208,304	\$20,000	\$891,482

2020 Industrial Contract Size by Company Size (Annual Revenue)



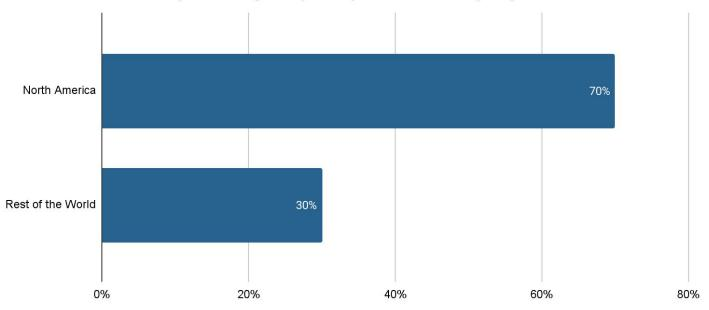
The average value of the RFIs submitted in 2020 (U.S. dollars):

Company Size by Annual Revenue	Average	Median	Standard Deviation
Less than \$4.9 million	\$136,349	\$10,000	\$362,095
\$5 million - \$49.9 million	\$933,520	\$65,000	\$2,705,856
\$50 million - \$99.9 million	\$3,617,924	\$100,000	\$11,017,117
\$100 million - \$500 million	\$13,582,175	\$50,000	\$31,632,413
Greater than \$500 million	\$558,231	\$100,000	\$1,350,927

70% of Thomasnet.com[®] Buyers' 2020 Business Spend Was in North America



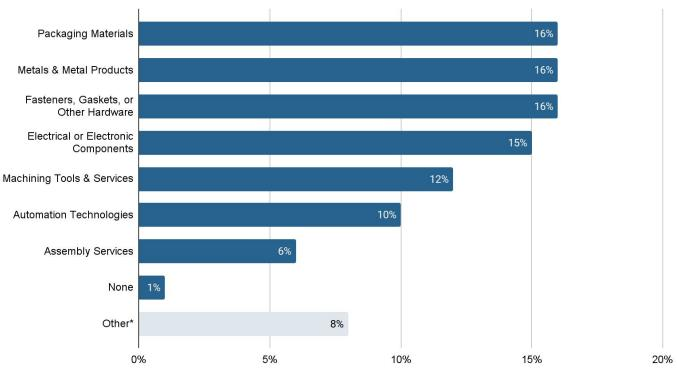
Please estimate the percentage of your spend in 2020 by region:



Packaging Materials, Metal, and Hardware Are Most Needed Products in the United States and Canada



Which products or services are you looking to source domestically?*



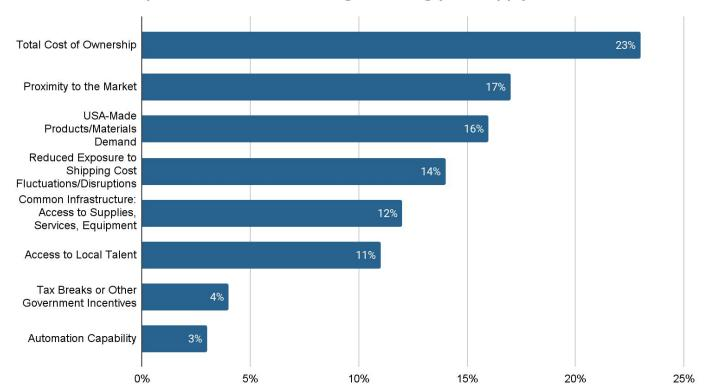
^{*}US and Canada respondents only, n=177

[&]quot;Other" includes: Chemicals, Glass, Lumber, Medical Supplies, and Plastic Injection Molding. Percentage = Count of Responses/Total Respondents

Total Cost of Ownership Is the Top Factor When Considering Reshoring Supply Chains



Please rank the top factor when considering reshoring your supply chain:



Why Is Reshoring Important?



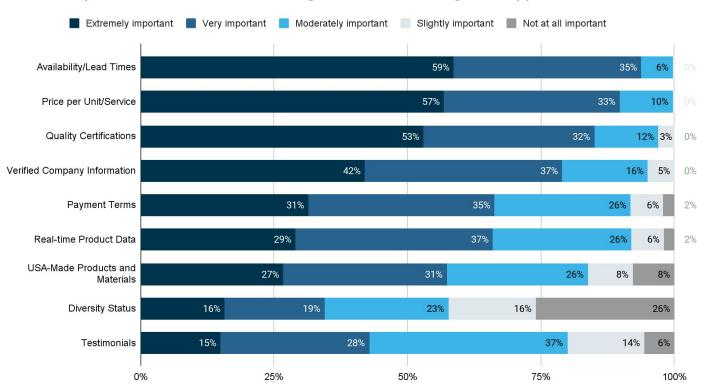


- "Customers that no longer wish to have product produced offshore are agreeable to the U.S. pricing." — Rubber Products Manufacturer, United States
- "We need more U.S. manufacturers and the supply chain needs to be strengthened. Just in time does not work in a boom." Manufacturer, United States
- "Availability of technical support, time zone barriers, and language/translation difficulties." — Mineral Powders Manufacturer, United States
- "Limited suppliers in the USA." Custom Manufacturer, United States
- "Some smaller electrical parts are no longer made in North America. No choice but to go to Asia-based suppliers to source." — Electrical Products Manufacturer, United States
- "Being in [the] automotive [sector], I consider sourcing suppliers in the USMCA corridor. If it's a commodity that I cannot source in this corridor, then the Asian region, preferably Malaysia and Taiwan, but not China." Automotive Manufacturer, United States

Availability and Lead Times Are the Most Important Factors in Vetting New Suppliers



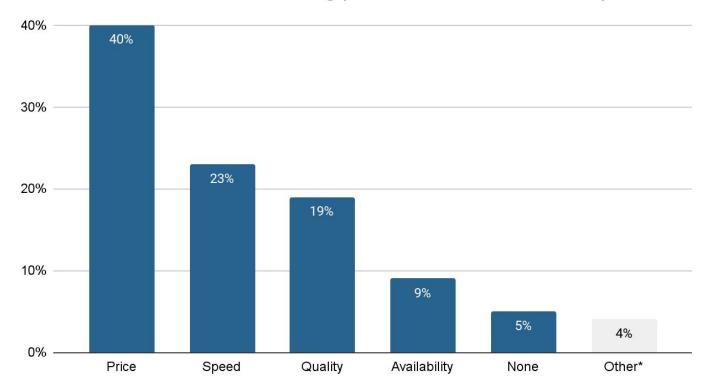
Rate the importance of each of the following factors when vetting new suppliers:



Price Is the Biggest Barrier to Sourcing in the United States and Canada



What are the barriers to sourcing products or materials locally?*



^{*}US and Canada respondents only, n= 337, Percentage= Count of Responses/Total Respondents "Other" includes: Minimums, Efficiency, and Delivery

Other Challenges to Consider When Reshoring:





- "Lead times. We can bring products to market quicker with overseas supply due to the lengthy lead times with U.S. manufacturers." — Packaging and Supply Chain Management, United States
- "Unfortunately, it is extremely difficult to reverse the 30+ year trend of outsourcing and offshoring manufacturing to emerging market countries to meet bottom line cost reduction demands of Wall Street and the U.S. brand of capitalism. We no longer have the talent and expertise nor capital equipment to effectively manufacture key critical components of major products and assemblies. Over the past decades we have almost entirely decimated our machine tool and electronic fabrication capabilities. The U.S. is a great service industry with marketing and sales expertise. It will take decades to restore manufacturing expertise." Chemical Manufacturer, United States
- "Oil prices are significant both as a customer and a consumer." Powder Coating Manufacturer, United States
- "USA manufacturers need more real incentives and grants. China rolls out the red carpet." Medical & Healthcare Manufacturer, China & Africa





Join the Discussion



Thomas provides the industry with relevant and timely information, like this report, through surveys and the immense real-time data we collect on Thomasnet.com[®] from over a million industry sourcing professionals who rely on our platform daily.

If you're interested in future opportunities to contribute, please visit business.thomasnet.com/join-survey-panel or click the button below to sign up for the Thomas Industrial Survey Panel. You'll be invited to join future surveys, webinars, and discussions with other thought leaders in your community regarding industry-specific subject matter and industrial talking points.

Join Our Expert Survey Panel



Supply Chain Intelligence

Thomasnet.com[®] connects millions of sourcing professionals with top North American industrial suppliers. Our unique product and service taxonomy systematically organizes 75,000 specialized industrial categories, from alloy to zinc. This enables us to report on and analyze real-time sourcing demand and the wider manufacturing economy.

The second section of this report leverages our anonymized sourcing data from qualifying active industrial buyers to reveal the fastest-growing sourcing categories between Q1 2020 and Q1 2021 in the following sectors:

- 1. Aerospace & Defense
- Agriculture
- Automotive
- 4. Construction
- 5. Energy & Utilities
- 6. Food & Beverage
- 7. Healthcare & Medical
- 8. Manufacturing





Thomasnet.com® Audience Reach and Engagement

1.6M
Monthly
Visitors

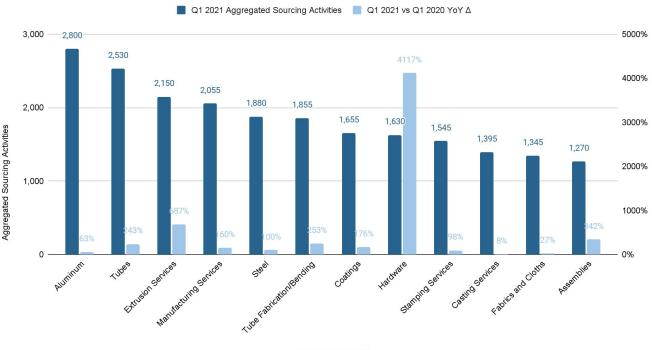
1.3M Registered Buyers

\$204B Estimated Annual



Aerospace & Defense: Aluminum and Steel Remain in High Demand, Hardware Is the Fastest Growing Sourcing Category Year-over-Year

Aerospace & Defense: Aggregated Sourcing Activities and Year-over-Year Change

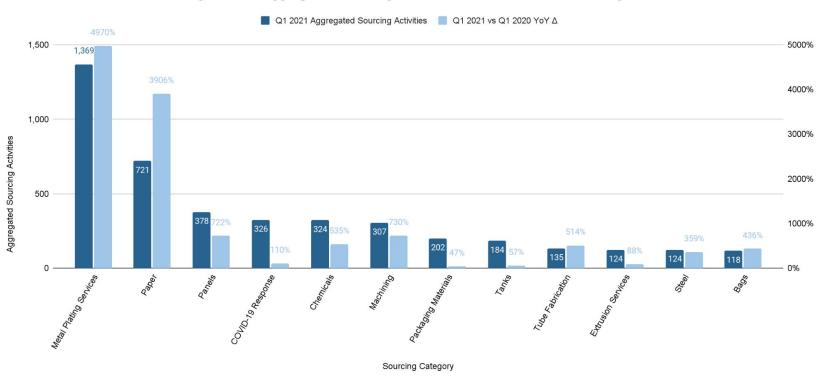


Sourcing Category

Agriculture: Metal Plating Services Up 4,970% Year-over-Year



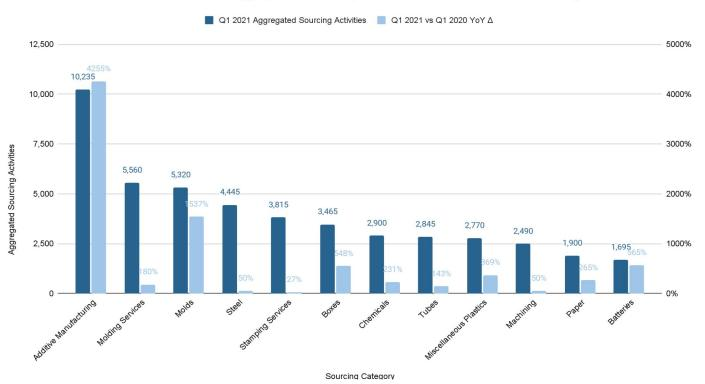
Agriculture: Aggregated Sourcing Activities and Year-over-Year Change





Automotive: Additive Manufacturing Is the Year-over-Year Leading and Fastest-Growing Sourcing Category

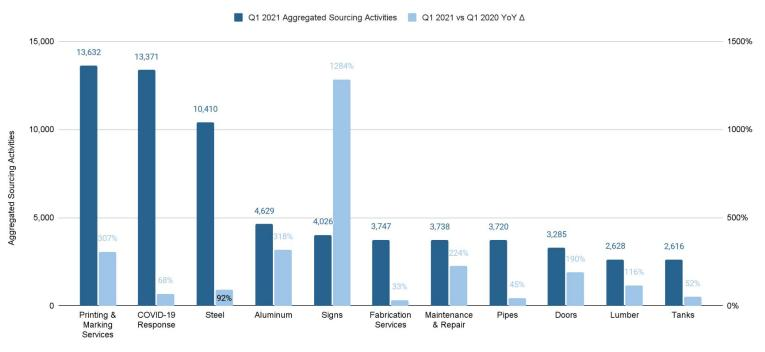
Automotive Sector: Aggregated Sourcing Activities and Year-over-Year Change





Construction: Significant Sourcing Increase in Sign-Posting Due to COVID-19 Related Health & Safety Protocols, Along With Doors and Lumber

Construction: Aggregated Sourcing Activities and Year-over-Year Change

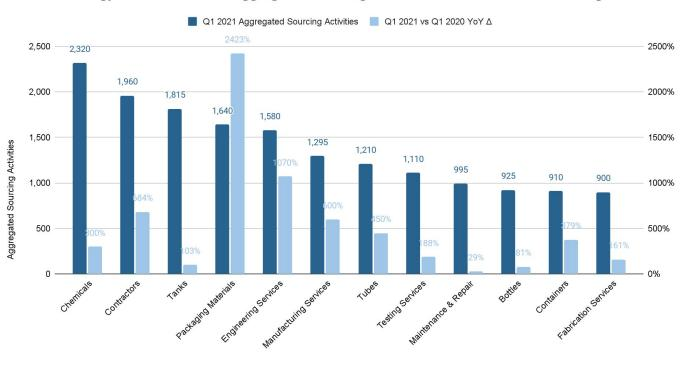


Sourcing Category



Energy & Utilities: Chemicals Sourcing Activity Remains Strong, Packaging Materials Up 2,423% Year-over-Year

Energy & Utilities Sector: Aggregated Sourcing Activities and Year-over-Year Change

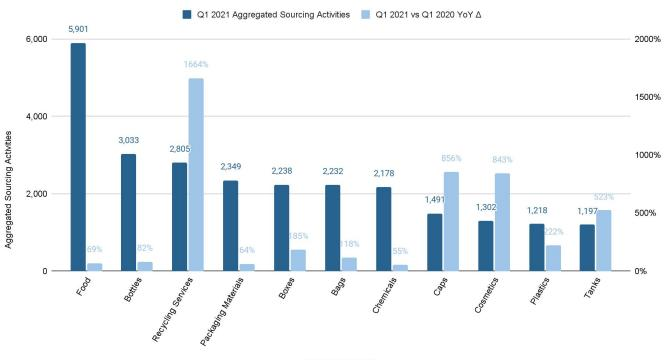


Sourcing Category



Food & Beverage: Packaging and White Label Sourcing Activities Are on the Rise, Recycling Services Up 1,664% Year-over-Year

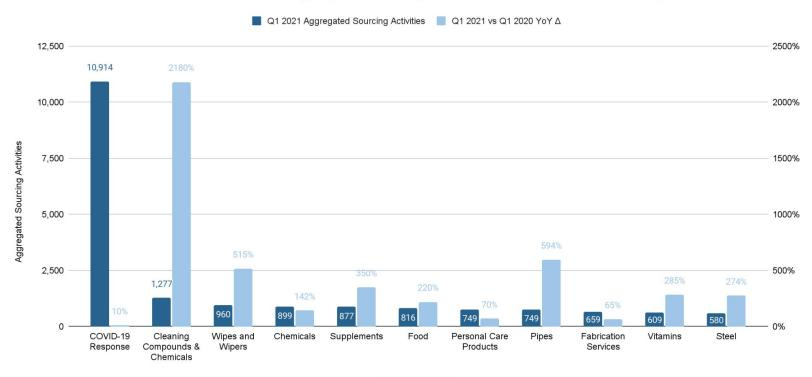
Food & Beverage: Aggregated Sourcing Activities and Year-over-Year Change



Healthcare & Medical: Cleaning Compounds & Chemicals Up 2,180% Year-over-Year



Healthcare & Medical: Aggregated Sourcing Activities and Year-over-Year Change

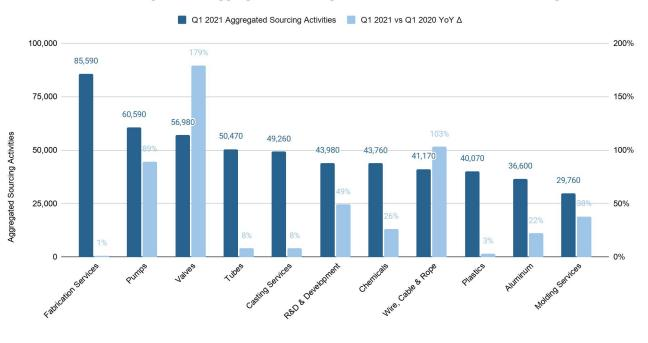


Sourcing Category




Manufacturing: Fabrication Services Remain in High Demand While Valves Are the Fastest-Growing Sourcing Category Year-over-Year

Manufacturing Sector: Aggregated Sourcing Activities and Year-over-Year Change



Sourcing Category





- I. From Just-in-Time to Availability Optimization: COVID-19-induced supply chain disruptions provide businesses the opportunity to look beyond cost-saving and just-in-time inventory management. This seachange event calls for more introspection, investment, and support for the wider manufacturing ecosystem, and more sustainable solutions to future-proof our supply chains.
- 2. A Different Take on Supplier Relationship Management: North American manufacturers can stand out by focusing on improving product availability and turnaround time across product and service categories that are experiencing a significant year-over-year increase in demand.
- Increased Desire for Vertical Integration: For capital-intensive production, such as chemical and electronic manufacturing, reshoring effort is not going to be fast nor easy. We predict that there will be an uptick in vertical integration activities where larger companies may acquire downstream and upstream suppliers to protect their supply chains.
- 4. Increased Desire to Cultivate the North American Manufacturing Growth Machine: It is estimated that the U.S. will need to invest \$400-600 billion* in manufacturing technologies to improve the trade deficit with the largest importers, such as China. It's high time the industry increased investment in skilled labor and manufacturing technologies from both operational and technological perspectives.

Thomas Industrial Data

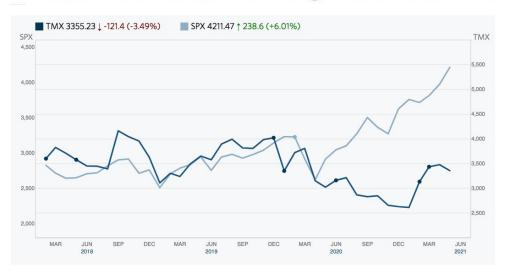
This research was powered by <u>Thomas</u> <u>Industrial Data</u>, the latest product from Thomas that offers anonymized sourcing trends to help businesses identify growth opportunities.

To inform and educate, we've launched a companion resource Thomas
Manufacturing Index (TMX), a publicly available index that measures industrial activity in the United States and Canada.

Contact us if you'd like to find out more.




Thomas Manufacturing Index (TMX)



More About Thomas Industrial Data







Two sources of data were used to construct this report: the 2021 State of North American Manufacturing Survey and Thomasnet.com® anonymized sourcing data.

SURVEY METHODOLOGY:

This Thomas Industrial Survey was conducted over a 19-day period from March 17 - April 5, 2021. A total of 709 respondents participated and 542 responses qualified for the survey.

Participant Qualifiers:

- Complete, non-duplicate entry
- Required to be part of purchasing/buying or production/manufacturing decisions at an organization.

Survey Information:

- Survey Administration: Qualtrics, online survey
- Questions: 27 questions were included, 24 were optional
- **Dynamic Respondent Count by Question**: Due to the optional nature of the questions and crosstab analysis criteria, response counts vary by question.

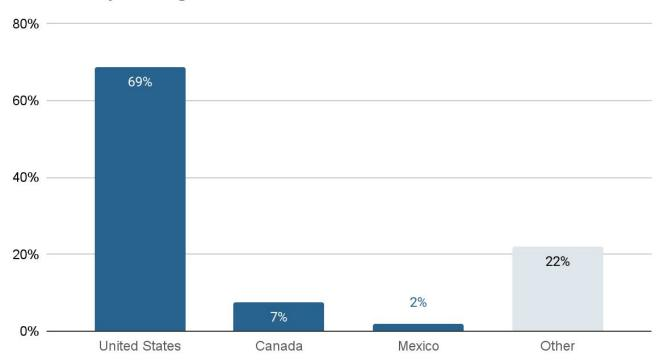
THOMASNET.COM® SOURCING DATA

- Sampled and anonymized sourcing data from active industrial buyers by sector on Thomasnet.com between Q1 2020 and Q1 2021.
- Aggregated sourcing activities include all behavioral events that indicate the
 propensity to source, including company profile views, contact initiation activities such
 as a phone call, click, or Request for Information (RFI) submission.

Respondents Are Primarily From the United States



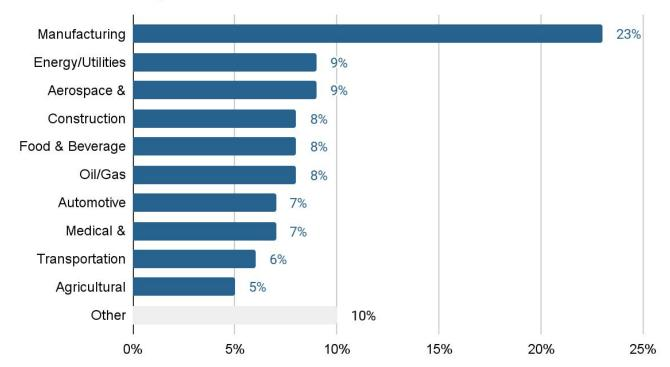
Where is your organization based?



Respondents Are From a Variety of Industries



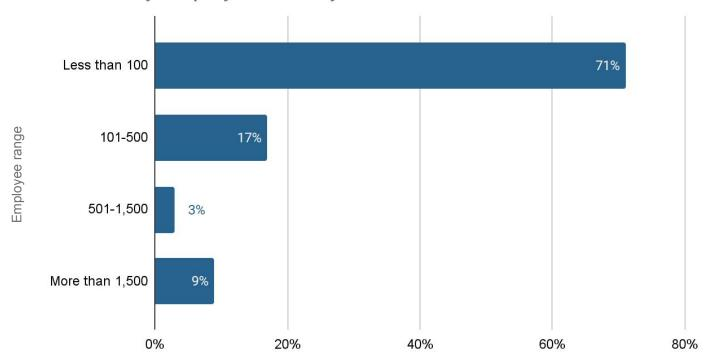
What sector do you work in?



Company Size by Number of Employees



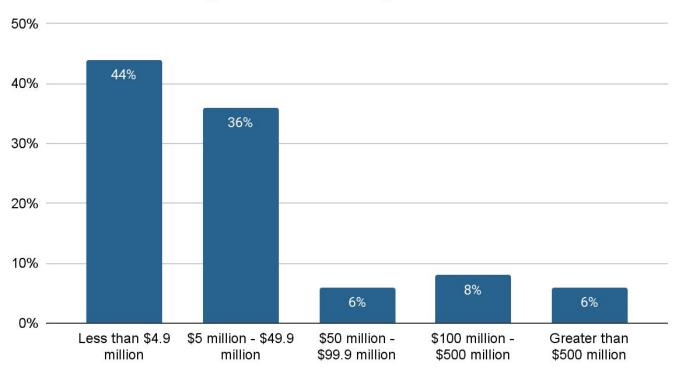
How many employees does your business have?




Company Size by Annual Gross Revenue



What is the annual gross revenue of your business?







Rita Lieberman

Director, Marketing & Communications Thomas 5 Penn Plaza New York, New York 10001

Email: rlieberman@thomasnet.com

Report Produced By:

Cathy Ma, VP of Platform Growth & Engagement Mariah Hauck, Content Marketing Specialist David Matava, Associate Creative Director





Since 1898, Thomas has served as North America's leading industrial sourcing platform and marketing powerhouse. We serve professionals on both sides of the industrial buying process to create solutions that inform, support, and empower industry.

Visit Thomas: Thomasnet.com®



Grow Your Business



Sign Up to Source For Free



Subscribe to Our Daily
Newsletter